



#### Parent Meeting Set 2 and Set 3 Sounds

Teach a child to read and keep that child reading and we will change everything.


# And I mean everything.

Jeanette Winterson



### What is phonics?

# Sounds



## Graphemes

demonstrate, containing, roamed, trivial, injured, whimper



## English alphabetic code

- 44 sounds
- 26 letters
- Over 150+ graphemes (letter combinations)

One of the most complex alphabetic codes in the world.



#### **Speed Sounds Set 2**

#### **Consonant sounds – stretchy**

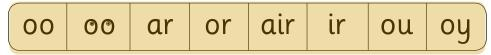
		f	l	m	n	r	S	V	Z	sh	th	ng nk
--	--	---	---	---	---	---	---	---	---	----	----	----------

**Consonant sounds – bouncy** 

b	c k	d	g	h	j	р	qu	t	W	X	y	ch

Vowel sou	ınds – bo	uncy		Vowel sounds – stretchy								
a	е	i	0	u	ay	ee	igh	OW				

**Vowel sounds – stretchy** 





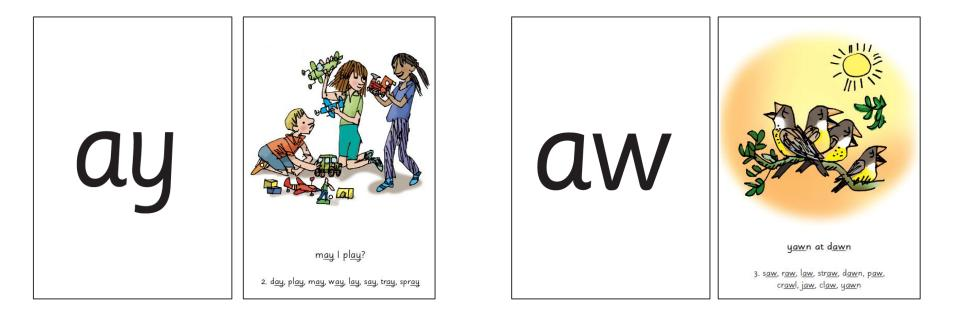
#### **Speed Sounds Set 3**

#### **Consonant sounds**

consona	nant sounds																																
f	l		m		m		m		m		m		m		m		m		m		m		I	n	r	S	v		Z	s	h	th	ng
ff	ี แ		mm		n nn		rr	SS	ve	ve zz		t	i		nk																		
ph	le		mb		b kr		wr	se			S	С	i																				
								С			se																						
								се																									
b bb	b k		dd g				j g	р pp	qu	t tt		v /h	x	y	ch tch																		
	ck ch						ge dge																										
Vowel sounds																																	
a		e ea			i		0	u	a	y	e	e		gh	ow																		
									a-	e	é-	ē	i	-e	<u>0-e</u>																		
									a	i	y		i	e	oa																		
														a	i		0																
											e	2		y																			
00	00	•	a	.r	C	or	air	ir	ou	. (	зy	ir	e	ear	ure																		
ú-e					0	or	are	ur	ow	/	οί																						
ue					0	re		er																									
ew					a	W																											
					C	u																											

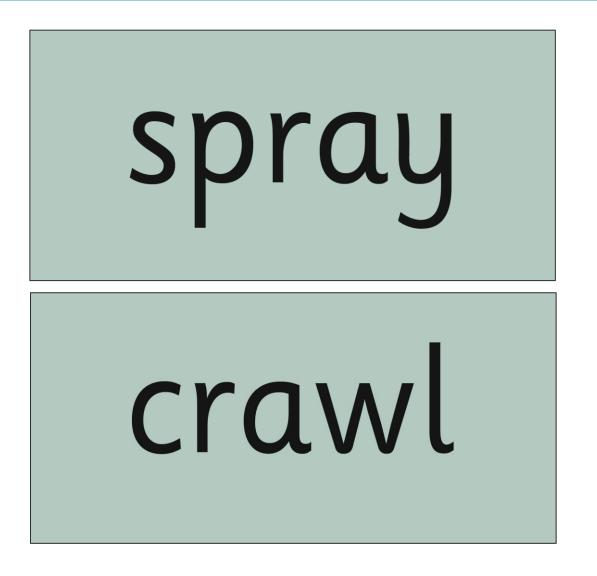
Ruth Miskin Training

#### **Picture Phrases**






#### 'Special Friends', 'Fred Talk'



Ruth Miskin

#### Sounds + blending = word reading



# spray



#### Virtual Classroom Set 2 and 3 sounds





### How do I use the Virtual Classroom?

- 1. Set aside 10 minutes to watch a film with your child each day.
- 2. Find a quiet space for your child to watch the film on a laptop or tablet.
- 3. Praise your child as they join in with the lesson make it fun!

The more they practise using these films, the quicker they'll learn to read.



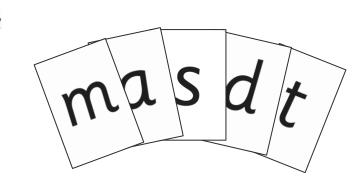
#### **Practice at home**






st<u>air,</u> h<u>air, chair</u>

Review words f<u>oo</u>t, p<u>ar</u>k, <u>shor</u>t







#### What can I do?

- 1. Practise the sounds and phrases.
- 2. Practise reading sounds speedily.
- 3. Help your child use 'Special Friends', 'Fred Talk' to read words.
- 4. Watch the Virtual Classroom films together.



### **Online resources available**

Ruth Miskin Parents' Page: <a href="https://www.ruthmiskin.com/parents/">https://www.ruthmiskin.com/parents/</a>

Ruth Miskin Facebook: <a href="https://www.facebook.com/miskin.education">https://www.facebook.com/miskin.education</a>

Free e-books for home reading: <a href="http://www.oxfordowl.co.uk/Reading/">http://www.oxfordowl.co.uk/Reading/</a>



#### Teaching a Set 2/3 sound - in action





Teach a child to read and keep that child reading and we will change everything.

# And I mean everything.

Jeanette Winterson



# Any questions?



